DIGITAL STUDENT NOTEBOOKS WITH THREERING

 ∞

DAKOTAH COOPER
LAKE ORION COMMUNITY SCHOOLS



PURPOSE

To begin or continue to build an understanding of how to use threering (or other tech tools) to boost student reflective skills and parent communication

PLAN

Discussion:

- Why is this what we're choosing to spend our time on?
- How will it effect student achievement?
- How will it make your lives easier?

How does the tool work?

- How does ThreeRing work?
- Why ThreeRing and not other, similar apps?
- What are my other options? What are the +/- of each?

STUDENT REFLECTIVE SKILLS

WHAT IS ONE
WAY YOU HAVE
HELPED A
STUDENT LEARN
TO REFLECT ON
THEIR LEARNING?

DO STUDENTS NEED
TO BE ABLE TO
REFLECT ON THEIR
LEARNING TO LEARN
THE MATERIAL IN
YOUR CLASS
EFFECTIVELY? WHY
OR WHY NOT?

IF THE STUDENTS IN
YOUR ROOM WERE
ALL REFLECTING ON
THEIR OWN
LEARNING HOW
WOULD THAT EFFECT
YOUR CLASSROOM?

HOW CAN
TECHNOLOGY
ASSIST US IN
TEACHING
STUDENTS HOW TO
REFLECT ON THEIR
LEARNING?

WHY IS IT IMPORTANT TO BUILD STUDENT'S REFLECTIVE PRACTICE?




"We do not learn from experience... we learn from reflecting on experience." - John Dewey




WHY IS IT
IMPORTANT TO
BUILD STUDENT'S
REFLECTIVE
PRACTICE?

"We do not learn from experience... we learn from reflecting on experience." - John Dewey




What is ThreeRing?









On the Computer

How do I use it?

How to create a class

- Gear in top right of screen
- Manage classes
- Create
- Copy and paste from power school or excel

To add a tag

- Gear in top right of screen
- Manage classes
- Click manage to the right of one of your classes
- Type tags in the box, one per line

How do I use it?

On the Computer

Add Parent emails

- Gear in top right of screen
- Manage students
- Insert emails
- If you have lots of students control-f helps

Get student passwords

- Gear in top right of screen
- Manage students
- Print temporary passwords

How do I use it?

On the Computer

How to make a post from computer

- Click "New Post" in orange near top of page
- Add file
- Click desired class
- Click students
- Click tags
- Save (top right of pop up box)

How do I use it?

On the iPad

Be patient! It takes a minute to load the app - watch the spinning circle to know when it's loaded

- Select class you're uploading material from
- Select student
- select applicable tags
- touch type of upload on the bottom bar
- Follow on screen directions

ON A STUDENT'S END

With a password students get their own account they can log into and upload materials to you or comment on materials you've uploaded

dakotahcooper_ba53

WHAT GOES IN THREERING?

HOW CAN YOU FACILITATE STUDENT REFLECTION ON THE MATERIALS THAT ARE IN THEIR NOTEBOOKS?



SOME PEOPLE VILLE

BE BORING THIS WEEK.

NOTYOU. YOU'VE

GOT TOO MUCH AWESOME

TO SPREAD.